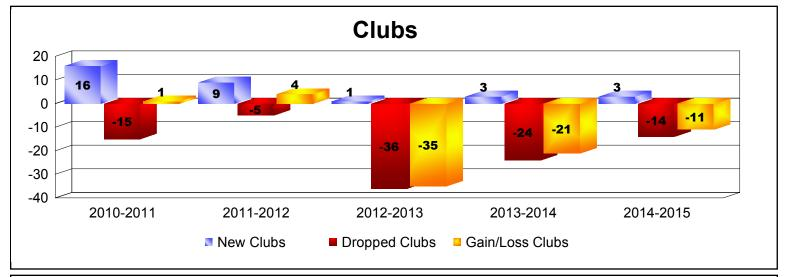
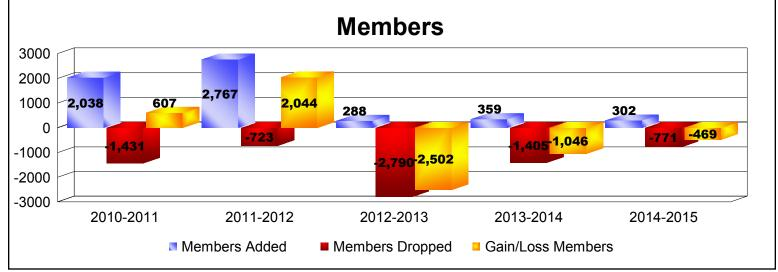
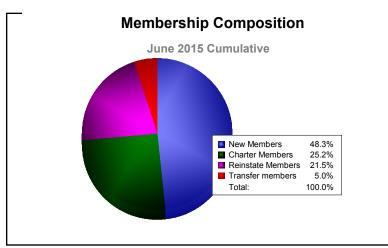
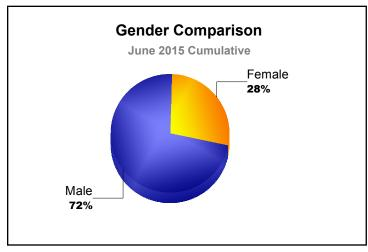
District 321A1 As of June 2015 Cumulative

Year	New Clubs	Dropped Clubs	Gain/ Loss Clubs	New Members	Charter Members	Reinstate Members	Transfer Members	Total Member Added	Total Members Dropped	Gain/ Loss Members
2010-2011	16	-15	1	836	372	736	94	2038	-1431	607
2011-2012	9	-5	4	2242	202	313	10	2767	-723	2044
2012-2013	1	-36	-35	223	20	25	20	288	-2790	-2502
2013-2014	3	-24	-21	178	98	74	9	359	-1405	-1046
2014-2015	3	-14	-11	146	76	65	15	302	-771	-469
Average	6	-19	-12	725	154	243	30	1151	-1424	-273









MBR0065 Page 1 of 1 7/23/2015 9:09:37AM